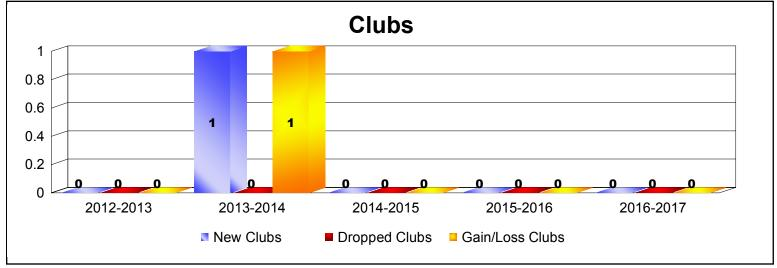
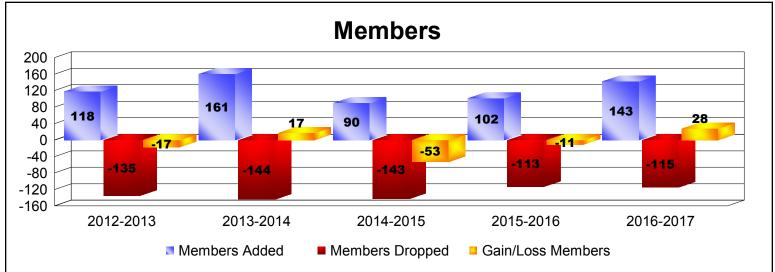
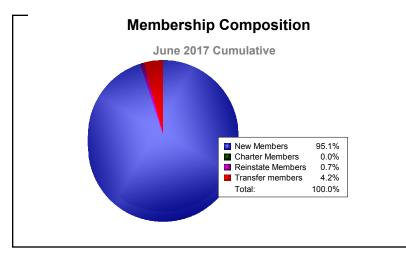
District 22 D

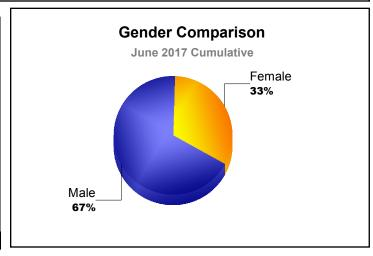
As of June 2017 Cumulative

| Year | New Clubs | Dropped Clubs | Gain/ Loss Clubs | New Members | Charter Members | Reinstate Members | Transfer Members | Total Member Added | Total Members Dropped | Gain/ Loss Members |
|-----------|--------------|------------------|------------------------|----------------|--------------------|----------------------|---------------------|--------------------------|-----------------------------|--------------------------|
| 2012-2013 | 0 | 0 | 0 | 104 | 0 | 10 | 4 | 118 | -135 | -17 |
| 2013-2014 | 1 | 0 | 1 | 123 | 23 | 4 | 11 | 161 | -144 | 17 |
| 2014-2015 | 0 | 0 | 0 | 79 | 1 | 1 | 9 | 90 | -143 | -53 |
| 2015-2016 | 0 | 0 | 0 | 93 | 1 | 5 | 3 | 102 | -113 | -11 |
| 2016-2017 | 0 | 0 | 0 | 136 | 0 | 1 | 6 | 143 | -115 | 28 |
| Average | 0 | 0 | 0 | 107 | 5 | 4 | 7 | 123 | -130 | -7 |









MBR0065 Page 1 of 1 7/21/2017 12:48:36PM